Allied Telesis

x950 Series

Expandable 10G/40G/100G Stackable Layer 3+ Switches

Allied Telesis x950 Series switches are ideal for the modern enterprise network core, where stacking creates a resilient local or distributed solution. These powerful switches support 100 Gigabit connectivity, and provide the capacity that today's Smart City and IoT networks need.

x950 Series switches feature a highperforming 1.92 Terabit fabric, to eliminate bottlenecks and effortlessly forward all traffic.

x950 switches feature 24 or 48 x 1/10 Gigabit SFP+ ports, or 24 or 48 x 1/2.5/5/10 Gigabit copper ports to enable flexible deployment, while 4 x built-in 40G/100G ports provide high-speed backbone connectivity. 24-port models also feature an expansion (XEM) bay to easily add more capacity. Stack multiple units for a future-proof network.

Smart City and IoT networks

Large switching and routing tables support Smart City networks and the Internet of Things (IoT). The x950 Series meets the increasing demand for the convergence of multiple services.

Network automation

Allied Telesis Autonomous Management Framework[™] Plus (AMF Plus) meets the increasing management requirements of modern converged networks, by automating many everyday tasks. AMF Plus has powerful features that allow an entire network to be easily managed as a single virtual device.

Vista Manager™ EX is an intuitive graphical tool for monitoring and managing AMF Plus wired and Autonomous Wave Control (AWC) wireless devices. Full visibility and powerful features enable proactive management of large networks.

Device, network, and security management

The Device GUI on the x950 Series enables graphical monitoring of key switch features to support easy management.

Integrated into the Device GUI, Vista Manager mini supports visibility and management of AMF Plus wired and AWC wireless network devices, making it ideal as a one-stop solution for small to medium-sized networks. AWC is an intelligent, easy to use Wireless LAN controller that automatically maintains optimal wireless coverage. Vista Manager mini includes AWC floor and heat maps showing wireless coverage. It also supports AWC Channel Blanket hybrid operation, providing maximum performance and seamless roaming, as well as AWC Smart Connect for simplified deployment, and a resilient Wi-Fi network solution using wireless uplink connectivity.

The AMF-Security mini controller, with management integrated into the Device GUI, ensures protection against internal LAN malware threats, automatically stopping the spread of infection.

Resilient

The convergence of network services has led to increasing demand for highly-available networks with minimal downtime. Virtual Chassis Stacking (VCStack[™]), in conjunction with link aggregation, provides a network with no single point of failure, and a resilient solution for high-availability applications. The x950 Series can form a VCStack of up to eight units, at any port speed, for enhanced resiliency and simplified management. With VCStack over Long Distance (VCStack LD), stacks can also be created over long distance fiber links, making it the perfect choice for distributed environments too.

Allied Telesis Ethernet Protection Switched Ring (EPSRing[™]) and the standards-based G.8032 Ethernet Ring Protection, ensure that distributed network segments have high-speed, resilient access to online resources and applications.

Reliable

Designed with reliability in mind, the x950 Series guarantees the continual delivery of essential services. Hot-swappable components, such as XEMs, fans and load-sharing power supplies, pair with near-hitless online stack reconfiguration to ensure that maintenance doesn't affect network uptime.



- OpenFlow

Key Features

- High capacity, with 4 x QSFP+/QSFP28 slots supporting 40G or 100G connectivity
- Multi-gig, 10G, 40G, 100G XEMs (28-port models only)
- AC or DC PSU options
- Reverse airflow option for flexible deployment
- ► Allied Telesis Autonomous Management Framework[™] Plus (AMF Plus)
- Large switching and routing tables support Smart City and IoT networks
- VCStack[™] up to 8 units, locally or over distance
- ► EPSRingTM and G.8032 ERPS for resilient rings
- EPSR Master
- Active Fiber Monitoring (AFM) for fiber data and stacking links
- ► Media Access Control Security (MACSec)
- Modbus support
- Multicast Source Discovery Protocol (MSDP)
- ► Link Monitoring
- ► Bidirectional Forwarding Detection (BFD)
- Upstream Forwarding Only (UFO)
- ► VXLAN static tunnels
- AMF-Security mini
- ► AT-Vista Manager mini enables:
 - ► Wired and wireless network visibility
 - ► AWC wireless network management
 - AWC-Channel Blanket hybrid wireless
 - ► AWC-Smart Connect wireless uplinks
- ▶ FIPS 140-2 certified

Environmentally friendly

The x950 Series supports Energy Efficient Ethernet (EEE), automatically reduces power consumption whenever there is no traffic on a port, reducing operating costs.

Key Features

Vista Manager mini

Integrated into the Device GUI, Vista Manager mini provides full network visibility of AMF Plus wired and AWC wireless devices. Manage and simplify wireless deployment with AWC-Smart Connect, and support optimal wireless performance from AWC hybrid operation with maximum throughout and a seamless Wi-Fi user experience.

Autonomous Management Framework Plus (AMF Plus)

- AMF Plus is a sophisticated suite of management tools that provide a simplified approach to network management. Common tasks are automated or made so simple that the everyday running of a network can be achieved without the need for highly-trained, and expensive, network engineers. Powerful features like centralized management, auto-backup, auto-upgrade, auto-provisioning and auto-recovery enable plug-and-play networking and zero-touch management.
- The x950 Series can operate as the AMF Plus network master, storing firmware and configuration backups for all other network nodes. The AMF Plus master enables auto-provisioning and auto-upgrade by providing appropriate files to new network members.
- An AMF Plus license (from AW+ version 5.5.2-2 onwards) provides all standard AMF network management and automation features, and also enables the AMF Plus intent-based networking features menu in Vista Manager EX (from version 3.10.1 onwards)

AWC Wireless Management

- Optimize wireless network performance with the Autonomous Wave Controller (AWC), built-in to the x950 Series. AWC analyzes wireless traffic patterns and automatically reconfigures access points to meet demand.
- Wireless network operation in multi-channel, single-channel (Channel Blanket), and hybrid (multichannel and Channel Blanket) modes, supports maximum data throughput and seamless roaming for the most flexible wireless solution available.
- AWC-Smart Connect (AWC-SC) enables plug-andplay wireless network growth, as new APs only need a power connection, and will then automatically create resilient wireless uplink connections to other APs.

Large Network Tables

High-capacity 1.92 Terabit fabric and 1,190Mpps packet forwarding provide powerful data transfer capability, supporting large campus networks as well as Smart City and IoT solutions. Large MAC and IP host tables are ready for the increasing number of connected devices found in modern enterprise and city-wide networks.

Multi-Speed Ports

Copper ports on the x950-28XTQm, XEM2-12XTm and XEM2-8XSTm expansion modules support 2.5 and 5 Gigabit connectivity to enable high-speed wireless, or maximum downlink speed using legacy Cat5E/6 cabling.

VCStack™

Create a VCStack of up to eight units at any port speed. VCStack provides a highly available system where network resources are spread out across stacked units, reducing the impact if a unit fails. Aggregating switch ports on different units across the stack provides excellent network resiliency.

VCStack LD

Long-distance stacking allows a VCStack to be created over fiber links to span longer distances, perfect for a distributed network environment.

EPSRing™

- EPSRing allows several switches to form protected rings with 50ms failover—perfect for high performance at the core of Enterprise or Provider Access networks. x950 Series switches can act as the EPSR Master.
- SuperLoop Protection enables a link between two EPSR nodes to be in separate EPSR domains, improving redundancy and network fault resiliency.

G.8032 Ethernet Ring Protection

- G.8032 provides standards-based high-speed ring protection, that can be deployed stand-alone, or interoperate with Allied Telesis EPSR.
- Ethernet Connectivity Fault Monitoring (CFM) proactively monitors links and VLANs, and provides alerts when a fault is detected.

Active Fiber Monitoring (AFM)

AFM prevents eavesdropping on fiber communications by monitoring received optical power. If an intrusion is detected, the link can be automatically shut down, or an operator alert can be sent. Active Fiber Monitoring is supported on fiber data and fiber stacking links.

sFlow

SFlow is an industry-standard technology for monitoring high-speed switched networks. It provides complete visibility into network use, enabling performance optimization, usage accounting/billing, and defense against security threats. Sampled packets sent to a collector (up to 5 collectors can be configured) ensure it always has a real-time view of network traffic.

Media Access Control Security (MACSec)

802.1AE MACSec secures all traffic on point-topoint Ethernet links between directly connected nodes, ensuring protection against security threats such as denial of service, intrusion, man-in-themiddle, passive wiretapping, and playback attacks.

AMF Application Proxy

Allied Telesis SES (Secure Enterprise SDN) solution enables internal LAN threat detection and automatic end-point isolation to protect the network. The AMF Plus Application Proxy enables the SES controller to communicate with the AMF Plus master when a threat is detected, so the AMF Plus master can take action to block the threat at source by quarantining the infected end-point.

Virtual Routing and Forwarding (VRF Lite)

- VRF Lite provides Layer 3 network virtualization by dividing a single switch into multiple independent virtual routing domains. With independent routing domains, IP addresses can overlap without causing conflict, allowing multiple customers to have their own secure virtual network within the same physical infrastructure. VRF Lite supports IPv4 and IPv6 unicast and multicast traffic.
- The built-in DHCP Server on the x950 Series is VRF aware, enabling the supply of IP addresses to clients across multiple isolated networks.

VLAN Translation

- Service Providers can use VLAN Translation to provide customer traffic with a unique VLAN-ID for use within the SP's network. It does this by mapping traffic arriving on a VLAN to a different VLAN on the outgoing paired interface.
- This feature is also useful in Enterprise environments where it can be used to merge two networks together, without manually reconfiguring the VLAN numbering scheme.

Modbus

 Modbus enables communication with Supervisory Control and Data Acquisition (SCADA) systems for industrial automation.

Software-Defined Networking (SDN)

 OpenFlow is a key technology that enables the use of SDN to build smart applications that unlock value and reduce cost.

Bi-directional Forwarding Detection (BFD)

BFD enables fast detection of link failures, so recovery time is minimized. BFD works with static routes, and also alongside BGP and OSPF dynamic routing protocols supporting faster shutdown of neighbor connections if a peer session goes down. When using VRF-Lite, BFD is supported globally or within a domain.

Upstream Forwarding Only (UFO)

 UFO lets you manage which ports in a VLAN can communicate with each other, and which only have upstream access to services, for secure multi-user deployment.

Multicast Source Discovery Protocol (MSDP)

 MSDP enables two or more PIM-SM (Sparse Mode) domains to share information on active multicast sources, for more efficient forwarding of multicast traffic.

Link Monitoring (Linkmon)

Linkmon enables network health monitoring by regularly sending probes over key links to gather metrics comprising latency, jitter, and probe loss. This supports pro-active network management, and can also be used with triggers to automate a change to device or network configuration in response to the declining health of a monitored link.

AMF-Security mini

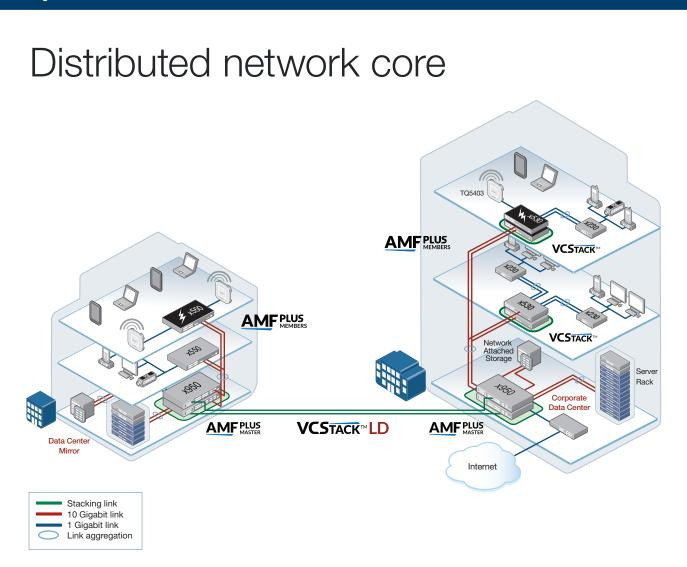
The AMF-Sec mini security controller (integrated into the Device GUI) works with your security appliance to enable automatic protection from internal malware threats. It stops the spread of infection and protects the LAN by quarantining any suspect devices.

Flexible deployment

The x950 Series supports both AC and DC PSU options for flexible deployment. Reverse airflow PSUs and fans are also available to support high-speed server connectivity from the top-of-rack in an Enterprise datacenter.

Virtual Extensible LAN (VXLAN) tunnels

VXLAN tunnels let you join two or more L2 networks over an L3 IP network to form a single L2 broadcast domain. VXLAN adds scalability to cloud computing environments. The x950 Series supports static VXLAN tunnels.



Today's corporate network users demand a high-performing enterprise network that can seamlessly carry multiple converged services, and provide instant access to online resources and applications. This key solution uses the x950 Series and VCStack LD—ideal for a distributed business network core that provides high availability, increased capacity and ease of management.

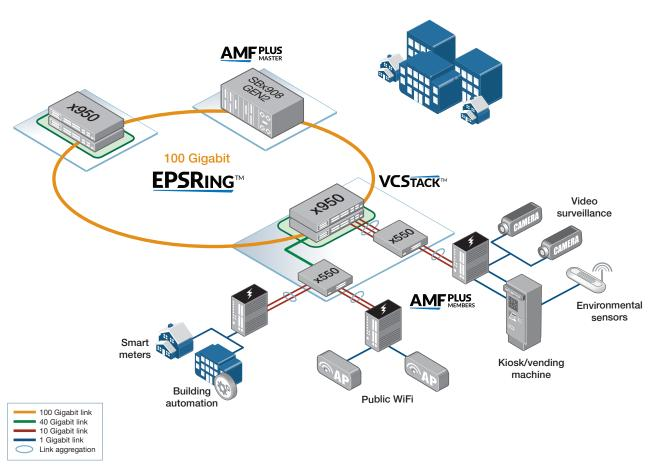
Using VCStack at the core of the network allows multiple switches to appear as a single virtual chassis, simplifying management. In normal operation, the full bandwidth of the network is used, and with two x950 switches in each location, there is both device and path resiliency. The x950 series stacks up to eight units at any port speed for

flexible deployment—supporting up to four locations with complete resiliency, or up to eight locations with a single switch each.

This powerful solution easily supports all online services, while mirroring of the corporate data center enables automated disaster recovery, to ensure always-available access to digital resources.

AMF Plus allows the entire network to be unified for ease of management. The x950 VCStack acts as the AMF Plus Master, automatically backing up the entire network, and enabling plug-and-play networking with zero-touch expansion and recovery.

Smart city network



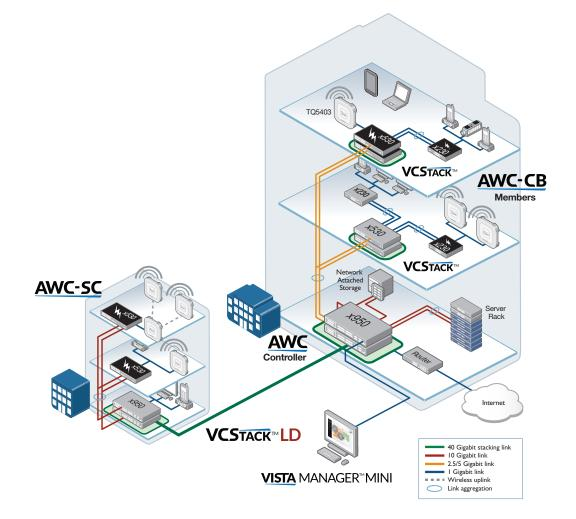
All over the world, Smart Cities are looking to increase information availability, security and transport efficiency, whilst reducing pollution and waste. Access to real-time data from a variety of sources gives cities the ability to enhance the quality of their urban services, and increase citizen safety.

In this key solution, x950 Series switches, together with the Allied Telesis SwitchBlade x908 GEN2, create the ideal distributed core solution for Smart City and IoT networks. Large switching and routing tables support the many devices that make up modern metropolitan networks, including video surveillance cameras, environmental sensors, information kiosks, public Wi-Fi, building automation and many more. In this Smart City solution, the flexible x950 Series provides 10G, 40G and 100G connectivity. Allied Telesis EPSR creates a high-speed resilient metro ring running at 100Gbps for maximum performance, and extremely fast failover between nodes. EPSR enables rings to recover within as little as 50ms, preventing a node or link failure from impacting the delivery of converged data and video traffic.

AMF Plus automates many day-to-day tasks, backs up the entire network, and provides the ability to configure many or all devices city-wide—with a single command.

The x950 Series and Allied Telesis advanced features enable network managers to deliver leading Smart City services.

Integrated wireless LAN management



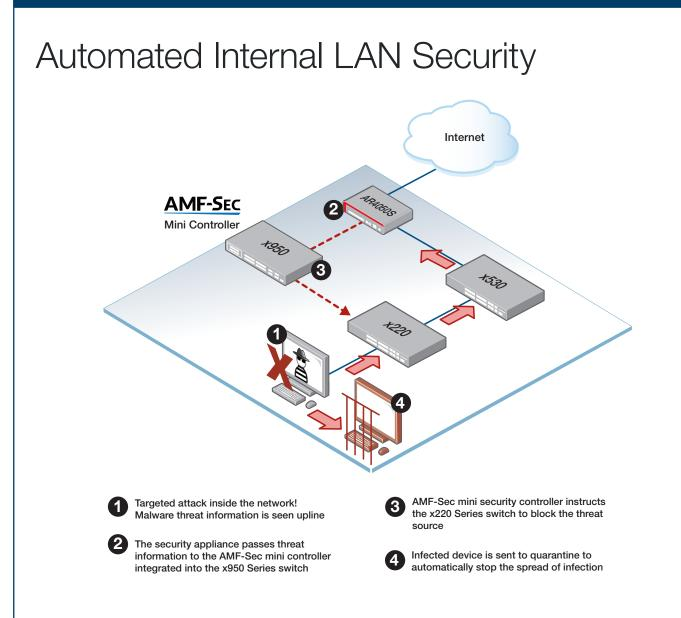
Allied Telesis Autonomous Wave Controller (AWC) offers solutions for two of the most common problems with Wireless LANs: initial setup complexity and on-going performance degradation. Initial WLAN set-up usually requires a site survey to achieve the best coverage; and performance of WLANs can often change over time as external sources of radio interference reduce coverage and bandwidth. These issues can be time-consuming to identify and resolve.

AWC features an intelligent process that automatically re-calibrates the signal strength and radio channel of each Access Point (AP) for optimal WLAN performance.

AWC Smart Connect (AWC-SC) uses wireless uplink connections between APs, so deployment is as easy as plugging in and powering on the new APs, which automatically extend the Wi-Fi network, creating a resilient solution. Vista Manager mini is integrated into the Device Gui of the x950 Series and provides an ideal solution for modern enterprise networks, enabling management of both the wired (with AMF Plus) and wireless (with AWC) networks to be automated. This reduces both the time and cost of network administration, as well as maximizing network performance for a superior user experience.

Up to 5 TQ Series wireless APs can be managed for free, and up to a further 180 APs (max 185) with feature licenses, available separately.

On some AP models, hybrid channel blanket enables multichannel and single-channel WiFi operation simultaneously. This supports seamless roaming and maximum throughput. Channel Blanket licenses are available for up to 180 APs. For plug-and-play wireless deployment AWC-SC licenses are available for up to 180 APs.



AMF Security mini

Most threat protection solutions are only capable of blocking suspicious external traffic arriving at the firewall from the Internet, so only those external threats can be detected and blocked—this is the traditional "secure border" model.

However, the AMF-Sec mini security controller integrated with the x950 Series switch can isolate traffic anywhere in the network, automatically blocking threats such as targeted attacks, or malware introduced inadvertently by staff with USB flash drives, BYOD and so on. AMF-Sec mini enables automatic protection from internal threats, to protect the LAN from malware by quarantining any suspect devices. Get easy and immediate edge security, so you can relax and enjoy your self-defending network.

The AMF-Sec mini contoller can be managed from the Device GUI of the x950 for easy administration. AMF-Sec mini licenses for 1 year or 5 years are available (see the license table in this datasheet).

Specifications

PRODUCT	1/2.5/5/10G (RJ-45) Copper Ports	1/10 GIGABIT SFP+ PORTS	40G/100G QSFP+/ QSFP28 PORTS	XEM BAY	SWITCHING Fabric	FORWARDING Rate
x950-28XSQ		24	4*	1	1.92Tbps	1190Mpps
x950-28XTQm	24		4*	1	1.92Tbps	1190Mpps
x950-52XSQ		48	4*		1.92Tbps	1309Mpps
x950-52XTQm	48		4*		1.92Tbps	1309Mpps

*Can also support up to 16 10G ports (using 4 x 10G breakout cables)

Bandwidth limiting (virtual bandwidth)

to 64kbps

applications

general packet classifiers Policy-based storm protection

queue congestion control

2, 3 and 4 headers

control traffic

to stack

VCStack up to 8 units

PVST+ compatibility mode

Auth fail and quest VLANs

STP root guard

Security

4 headers

security

BPDU protection

Inspection (DAI)

endpoint security

Secure Copy (SCP)

IEEE 802.1x

RADIUS Proxy

or LAGs

Dynamic VLAN assignment

►

Resiliency Features

Dynamic link failover (host attach)

recovery for extra resiliency

Limit bandwidth per port or per traffic class down

▶ IPv6 QoS support and IPv6-aware storm protection ▶ Policy-based QoS based on VLAN, port, MAC and

Extensive remarking capabilities and taildrop for

Queue scheduling options for strict priority,

weighted round robin or mixed scheduling

▶ IP precedence and DiffServ marking based on layer

► Control Plane Prioritization (CPP) ensures the CPU

► Ethernet Protection Switched Rings (EPSR) with

► Flexi-stacking allows the use of any port speed

G.8032 Ethernet Ring Protection Switching (ERPS)

► Loop protection: loop detection and thrash limiting

VCStack fast failover minimizes network disruption

Access Control Lists (ACLs) based on layer 3 and

► Federal Information Processing Standard

Publication 140-2 (FIPS 140-2) certified

Configurable ACLs for management traffic

Dynamic ACLs assigned via port authentication

ACL Groups enable multiple hosts/ports to be

included in a single ACL, reducing configuration

Authentication, Authorisation and Accounting (AAA)

► DHCP snooping, IP source guard and Dynamic ARP

MAC address filtering and MAC address lock-down

Network Access Control (NAC) features manage

Learn limits (intrusion detection) for single ports

Private VLANs provide security and port isolation for multiple customers using the same VLAN

Tri-authentication: MAC-based, web-based and

×950 Series | 7

Media Access Control Security (MACSec)

▶ Secure File Transfer Protocol (SFTP) client

Strong password security and encryption

RADIUS group selection per VLAN or port

► TACACS+ command authorisation

Web-based authentication

Bootloader can be password protected for device

► Long-distance VCStack over fiber (VCStack LD)

Bidirectional Forwarding Detection (BFD)

SuperLoop Protection (SLP) and EPSR enhanced

always has sufficient bandwidth to process network

Wirespeed traffic classification with low latency essential for VoIP and real-time streaming media

Performance

- Extensive wirespeed traffic classification for ACLs and QoS
- ▶ 9KB L2/L3 Jumbo frames
- Wirespeed multicasting
- 96K MAC address entries
- Up to 96K host entries
- Up to 8K multicast entries
- ▶ Up to 128 Link Aggregation Groups (LAGS) any combination of static and dynamic (LACP)
- 4K VLANs (VCStack of up to 4 units)
- 2K VLANs (VCStack of 5-8 units)
- 4GB DDR SDRAM
- ▶ 16MB packet buffer memory
- ▶ 4GB Flash Memory
- Multicore CPU with 4 dual-threaded cores for highperformance, and enabling Vista Manager mini and AWC wireless network management

Reliability

- Modular AlliedWare Plus operating system
- ▶ Dual hot swappable PSUs with 1 + 1 redundancy
- Dual feed support: a separate power circuit can feed each power supply providing extra reliability
- ► Hot-swappable expansion module (XEM)
- ► Hot-swappable fan modules
- temperature and internal voltages, with SNMP traps to alert network managers in case of any failure
- Support for 4 x 40G or 100G connections built in, and an expansion bay to add further switching capacity
- Versatile licensing options for additional features

Power Characteristics

- AC Voltage: 100 to 240V (+/-10% auto ranging)
- Frequency: 47 to 63Hz

Diagnostic Tools

- optical links

- Uni-Directional Link Detection (UDLD)

IPv4 Features

Black hole routing

- Full environmental monitoring of PSUs, fans,

Expandability

- Active Fiber Monitoring detects tampering on
- ▶ Built-In Self Test (BIST)
- Cable fault locator (TDR)

Find-me device locator

Hardware health monitoring

- Automatic link flap detection and port shutdown
- Optical Digital Diagnostic Monitoring (DDM)
- Ping polling for IPv4 and IPv6
- Port and VLAN mirroring (RSPAN)
- Link Monitoring
- TraceRoute for IPv4 and IPv6

- **NETWORK SMARTER**

- Directed broadcast forwarding
- DNS relav
- Equal Cost Multi Path (ECMP) routing
- Policy-based routing
- Route maps
- Route redistribution (OSPF, BGP, RIP)
- Static unicast and multicast routing for IPv4
- UDP broadcast helper (IP helper)
- Up to 600 Virtual Routing and Forwarding (VRF lite) domains (with license)

IPv6 Features

- DHCPv6 client and relay
- DNSv6 client and relay
- IPv4 and IPv6 dual stack
- IPv6 hardware ACLs
- Device management over IPv6 networks with SNMPv6, Telnetv6 and SSHv6
- NTPv6 client and server
- Static unicast and multicast routing for IPv6
- Log to IPv6 hosts with Svslog v6
- IPv6 Ready certified

Management

- 7-segment LED provides at-a-glance status and fault information
- Allied Telesis Management Framework Plus (AMF) Plus) enables powerful centralized management and zero-touch device installation and recover
- Try AMF Plus for free with the built-in Starter license
- Console management port on the front panel for ease of access
- Eco-friendly mode allows ports and LEDs to be disabled to save power
- Web-based Graphical User Interface (GUI)

based device management

Built-in text editor

orchestration

AWC Lite Wi-Fi Controller

Quality of Service

for each switch port

- Industry-standard CLI with context-sensitive help
- Out-of-band 10/100/1000T Ethernet management port Powerful CLI scripting engine

Comprehensive SNMP MIB support for standards-

Event-based triggers allow user-defined scripts to

be executed upon selected system events

OpenFlow v1.3 for software-defined network

USB interface allows software release files,

backup and distribution to other devices

configurations and other files to be stored for

Vista Mini for easy network-wide management

8 priority queues with a hierarchy of high priority

queues for real time traffic, and mixed scheduling,

Environmental Specifications

- Operating temperature range: 0°C to 50°C (32°F to 122°F) 0°C to 45°C (32°F to 113°F) if using 100G QSFP28 modules Derated by 1°C per 305 meters (1,000 ft)
- Storage temperature range: -25°C to 70°C (-13°F to 158°F)
- ▶ Operating relative humidity range: 5% to 90% non-condensing

- Storage relative humidity range: ► 5% to 95% non-condensing
- Operating altitude: 3,050 meters maximum (10,000 ft)

Electrical Approvals and Compliances

- ▶ EMC: EN55032 class A, FCC class A, VCCI class A
- ▶ Immunity: EN55024, EN61000-3-levels 2 (Harmonics), and 3 (Flicker)

Safety

- Standards: UL60950-1, CAN/CSA-C22.2 No. 60950-1-03, EN60950-1, EN60825-1, AS/NZS 60950
- ▶ Certification: UL, cUL, TUV, FIPS 140-2

Restrictions on Hazardous Substances (RoHS) Compliance

- EU RoHS compliant
- China RoHS compliant

Physical Specifications

XEM2-1CQ

					, .
PRODUCT	WIDTH X DEPTH X HEIGHT	MOUNTING	WEIG	ант	PRODUCT
PRODUCT		WOONTING	UNPACKAGED	PACKAGED	
x950-28XSQ	440 x 445 x 44 mm (17.32 x 17.52 x 1.73 in)	Rack-mount 1 RU	7.26 kg (16.01 lb)	10.76 kg (23.72 lb)	x950-28X x950-28X
x950-28XTQm	440 x 445 x 44 mm (17.32 x 17.52 x 1.73 in)	Rack-mount 1 RU	7.26 kg (16.01 lb)	10.94 kg (24.12 lb)	x950-28X
x950-52XSQ	441 x 449 x 44 mm (17.36 x 17.68 x 1.73 in)	Rack-mount 1 RU	7.5 kg (16.5 lb)	12.0 kg (26.5 lb)	x950-28X x950-28X
x950-52XTQm	441 x 449 x 44 mm (17.36 x 17.68 x 1.73 in)	Rack-mount 1 RU	7.7 kg (16.98 lb)	11.26kg (24.83lb)	x950-28X
PWR600-AC	51 x 245 x 40 mm (2.0 x 9.6 x 1.6 in)	N/A	0.84 kg (1.85 lb)	2.04 kg (4.50 lb)	x950-28X x950-28X
PWR600-DC	51 x 245 x 40 mm (2.0 x 9.6 x 1.6 in)	N/A	0.84 kg (1.85 lb)	1.84 kg (4.06 lb)	x950-28X
FAN05	153 x 100 x 43 mm (6.02 x 3.94 x 1.69 in)	N/A	0.35 kg (0.77 lb)	1.06 kg (2.34 lb)	x950-28X
PWR600R-AC	51 x 255 x 41 mm (2.0 x 10.04 x 1.62 in)	N/A	0.84kg (1.85 lb)	2.04 kg (4.50 lb)	x950-28X
PWR600R-DC	51 x 255 x 41 mm (2.0 x 10.04 x 1.62 in)	N/A	0.84kg (1.85 lb)	2.04 kg (4.50 lb)	x950-28X
FAN05R	153 x 80 x 43 mm (5.99 x 3.15 x 1.69 in)	N/A	0.36kg (0.79 lb)	1.03 kg (2.27 lb)	x950-52X x950-52X
XEM2-8XSTm	130 x 166 x 40 mm (5.11 x 6.53 x 1.57 in)	N/A	0.70 kg (1.54 lb)	1.7 kg (3.75 lb)	Latency
XEM2-12XTm	130 x 166 x 40 mm (5.11 x 6.53 x 1.57 in)	N/A	0.75 kg (1.65 lb)	1.8 kg (3.97 lb)	PRODUCT
XEM2-12XT	130 x 166 x 40 mm (5.11 x 6.53 x 1.57 in)	N/A	0.75 kg (1.65 lb)	1.8 kg (3.97 lb)	x950-28)
XEM2-12XS v2	130 x 166 x 40 mm (5.11 x 6.53 x 1.57 in)	N/A	0.75 kg (1.65 lb)	1.8 kg (3.97 lb)	x950-52)
XEM2-40S	130 x 166 x 40 mm	N/A	0.66 kg	1.7 kg	XEM2-8X

Power, Heat, Noise (with two PSUs installed)

PRODUCT	MAX POWER CONSUMPTION	MAX HEAT DISSIPATION	NOISE
x950-28XSQ	231.2W	789.0 BTU/h	63.4 dBA
x950-28XSQ + XEM2-8XSTm	250.3W	854.0 BTU/h	63.4 dBA
x950-28XSQ + XEM2-12XTm	261.6W	892.8 BTU/h	63.4 dBA
x950-28XSQ + XEM2-12XT	271.9W	927.7 BTU/h	63.4 dBA
x950-28XSQ + XEM2-12XS v2	262.3W	895.1 BTU/h	63.4 dBA
x950-28XSQ + XEM2-4QS	248.0W	846.4 BTU/h	63.4 dBA
x950-28XSQ + XEM2-1CQ	238.1W	812.8 BTU/h	63.4 dBA
x950-28XTQm	255.3W	871.1 BTU/h	61.9 dBA
x950-28XTQm + XEM2-8XSTm	273.9W	934.7 BTU/h	61.9 dBA
x950-28XTQm + XEM2-12XTm	284.6W	971.3 BTU/h	61.9 dBA
x950-28XTQm + XEM2-12XT	295.8W	1009.5 BTU/h	61.9 dBA
x950-28XTQm + XEM2-12XS v2	286.2W	976.6 BTU/h	61.9 dBA
x950-28XTQm + XEM2-4QS	271.7W	927.1 BTU/h	61.9 dBA
x950-28XTQm + XEM2-1CQ	261.7W	893.2 BTU/h	61.9 dBA
x950-52XSQ	266.1W	908.1 BTU/h	65.7 dBA
x950-52XTQm	300W	1,089 BTU/h	63.5 dBA

(microseconds)

PRODUCT	LATENCY
x950-28XSQ	0.8µs
x950-28XTQm	2.3µs
x950-52XSQ	0.98 µs (100Gbps, FEC)
x950-52XTQm	2.3µs
XEM2-8XSTm	2.2µs
XEM2-12XTm	2.4µs
XEM2-12XT	2.4µs
XEM2-12XS v2	1.9µs
XEM2-4QS	0.7µs
XEM2-1CQ	0.7µs

Cryptographic Algorithms

▶ AES (ECB, CBC, CFB and OFB Modes)

▶ 3DES (ECB, CBC, CFB and OFB Modes)

Digital Signatures & Asymmetric Key Generation:

FIPS Approved Algorithms

Encryption (Block Ciphers):

Block Cipher Modes

► CCM

► CMAC

► GCM

► XTS

DSA

Standards and Protocols

AlliedWare Plus Operating System Version 5.5.3-1

(5.11 x 6.53 x 1.57 in)

130 x 166 x 40 mm

(5.11 x 6.53 x 1.57 in)

Authentication

RFC 1321 MD5 Message-Digest algorithm IP authentication using keyed MD5 RFC 1828

Border Gateway Protocol (BGP)

- BGP dynamic capability
- BGP outbound route filtering Application of the Border Gateway Protocol BEC 1772

111 0 11112	reprior the border dateway receed
	(BGP) in the Internet
RFC 1997	BGP communities attribute
RFC 2385	Protection of BGP sessions via the TCP MD5
	signature option

- RFC 2439 BGP route flap damping
- Use of BGP-4 multiprotocol extensions for RFC 2545

(3.75 lb) 1.6 kg

(3.53 lb)

IPv6 inter-domain routing

(1.45 lb)

0.62 kg

(1.37 lb)

N/A

- RFC 2858 Multiprotocol extensions for BGP-4 RFC 2918 Route refresh capability for BGP-4
- RFC 3392 Capabilities advertisement with BGP-4
- Configuring BGP to block Denial-of-Service RFC 3882 (DoS) attacks
- RFC 4271 Border Gateway Protocol 4 (BGP-4)
- RFC 4360 BGP extended communities
- RFC 4456 BGP route reflection - an alternative to full mesh iBGP
- RFC 4724 BGP graceful restart
- RFC 4893 BGP support for four-octet AS number space
- RFC 5065 Autonomous system confederations for BGP
- ► ECDSA RSA

Secure	Hashing:
0000010	nuoning.

- ► SHA-1
- SHA-2 (SHA-224, SHA-256, SHA-384. SHA-512) Message Authentication:
- ▶ HMAC (SHA-1, SHA-2(224, 256, 384, 512)
- Random Number Generation:
- ▶ DRBG (Hash, HMAC and Counter)

Non FIPS Approved Algorithms

RNG (AES128/192/256) DES MD5

Ethernet Standards

IEEE 802.1AE Media Access Control Security (MACSec) IEEE 802.2 Logical Link Control (LLC) IEEE 802.3 Ethernet IEEE 802.3ab1000BASE-T IEEE 802.3ae10 Gigabit Ethernet IEEE 802.3an10GBASE-T IEEE 802.3az Energy Efficient Ethernet (EEE) IEEE 802.3ba40GBASE-X IEEE 802.3bj 100GBASE-X IEEE 802.3bz 2.5GBASE-T and 5GBASE-T IEEE 802.3x Flow control - full-duplex operation IEEE 802.3z 1000BASE-X

IPv4 Features

11 141 00	10100
RFC 768	User Datagram Protocol (UDP)
RFC 791	Internet Protocol (IP)
RFC 792	Internet Control Message Protocol (ICMP)
RFC 793	Transmission Control Protocol (TCP)
RFC 826	Address Resolution Protocol (ARP)
RFC 894	Standard for the transmission of IP datagrams
	over Ethernet networks
RFC 919	Broadcasting Internet datagrams
RFC 922	Broadcasting Internet datagrams in the
	presence of subnets
RFC 932	Subnetwork addressing scheme
RFC 950	Internet standard subnetting procedure
RFC 951	Bootstrap Protocol (BootP)
RFC 1027	Proxy ARP
RFC 1035	DNS client
RFC 1042	Standard for the transmission of IP datagrams
	over IEEE 802 networks
RFC 1071	Computing the Internet checksum
RFC 1122	Internet host requirements
RFC 1191	Path MTU discovery
RFC 1256	ICMP router discovery messages
RFC 1518	An architecture for IP address allocation with CIDR
RFC 1519	Classless Inter-Domain Routing (CIDR)
RFC 1542	Clarifications and extensions for BootP
RFC 1591	Domain Name System (DNS)
RFC 1812	Requirements for IPv4 routers
RFC 1918	IP addressing
RFC 2581	TCP congestion control

IPv6 Features

RFC 1981	Path MTU discovery for IPv6
RFC 2460	IPv6 specification
RFC 2464	Transmission of IPv6 packets over Ethernet
	networks
RFC 2711	IPv6 router alert option
RFC 3484	Default address selection for IPv6
RFC 3587	IPv6 global unicast address format
RFC 3596	DNS extensions to support IPv6
RFC 4007	IPv6 scoped address architecture
RFC 4193	Unique local IPv6 unicast addresses
RFC 4213	Transition mechanisms for IPv6 hosts and
	routers
RFC 4291	IPv6 addressing architecture
RFC 4443	Internet Control Message Protocol (ICMPv6)
RFC 4861	Neighbor discovery for IPv6
RFC 4862	IPv6 Stateless Address Auto-Configuration
	(SLAAC)
RFC 5014	IPv6 socket API for source address selection
RFC 5095	Deprecation of type 0 routing headers in IPv6

RFC 5175 RFC 6105	IPv6 Router Advertisement (RA) flags option IPv6 Router Advertisement (RA) guard	
Management		
•	IB and SNMP traps	
AT Enterpris		
Optical DDN		
SNMPv1, v2		
RFC 1155	B Link Layer Discovery Protocol (LLDP) Structure and identification of management	
NFC 1100	information for TCP/IP-based Internets	
RFC 1157	Simple Network Management Protocol (SNMP)	
RFC 1212	Concise MIB definitions	
RFC 1213	MIB for network management of TCP/IP-based	
	Internets: MIB-II	
RFC 1215	Convention for defining traps for use with the	
DE0 1007	SNMP	
RFC 1227	SNMP MUX protocol and MIB	
RFC 1239 RFC 1724	Standard MIB RIPv2 MIB extension	
RFC 2578	Structure of Management Information v2	
111 0 201 0	(SMIv2)	
RFC 2579	Textual conventions for SMIv2	
RFC 2580	Conformance statements for SMIv2	
RFC 2674	Definitions of managed objects for bridges	
	with traffic classes, multicast filtering and	
DE0 0744	VLAN extensions	
RFC 2741 RFC 2787	Agent extensibility (AgentX) protocol	
RFC 2767 RFC 2819	Definitions of managed objects for VRRP RMON MIB (groups 1,2,3 and 9)	
RFC 2863	Interfaces group MIB	
RFC 3164	Syslog protocol	
RFC 3176	sFlow: a method for monitoring traffic in	
	switched and routed networks	
RFC 3411	An architecture for describing SNMP	
	management frameworks	
RFC 3412	Message processing and dispatching for the	
RFC 3413	SNMP	
RFC 3413 RFC 3414	SNMP applications User-based Security Model (USM) for SNMPv3	
RFC 3415	View-based Access Control Model (VACM) for	
	SNMP	
RFC 3416	Version 2 of the protocol operations for the	
	SNMP	
RFC 3417	Transport mappings for the SNMP	
RFC 3418 RFC 3621	MIB for SNMP	
RFC 3621 RFC 3635	Power over Ethernet (PoE) MIB Definitions of managed objects for the	
11 0 0000	Ethernet-like interface types	
RFC 3636	IEEE 802.3 MAU MIB	
RFC 4022	MIB for the Transmission Control Protocol	
	(TCP)	
RFC 4113	MIB for the User Datagram Protocol (UDP)	
RFC 4188	Definitions of managed objects for bridges	
RFC 4292	IP forwarding table MIB	
RFC 4293	MIB for the Internet Protocol (IP)	
RFC 4318	Definitions of managed objects for bridges with RSTP	
RFC 4560	Definitions of managed objects for remote ping,	
111 0 1000	traceroute and lookup operations	
RFC 6527	Definitions of managed objects for VRRPv3	
	st Support	
	outer (BSR) mechanism for PIM-SM	
IGMP query solicitation		
IGMP snooping (IGMPv1, v2 and v3) IGMP snooping fast-leave		
IGMP/MLD multicast forwarding (IGMP/MLD proxy)		
MLD spooping (MLDv1 and v2)		

MLD snooping (MLDv1 and v2)

(IGMPv2)

protocols

IGMPv3

Host extensions for IP multicasting (IGMPv1)

Multicast Listener Discovery (MLD) for IPv6 Interoperability rules for multicast routing

Unicast-prefix-based IPv6 multicast addresses

Multicast Source Discovery Protocol (MSDP)

Internet Group Management Protocol v2

PIM for IPv6 PIM SSM for IPv6 RFC 1112

RFC 2236

RFC 2710

RFC 2715

RFC 3306

RFC 3376

RFC 3618

RFC 3810	Multicast Listener Discovery v2 (MLDv2) for IPv6	
RFC 3956	Embedding the Rendezvous Point (RP) address in an IPv6 multicast address	
DE0 0070		
RFC 3973	PIM Dense Mode (DM)	
RFC 4541	IGMP and MLD snooping switches	
RFC 4601	Protocol Independent Multicast - Sparse Mode	
	(PIM-SM): protocol specification (revised)	
RFC 4604	Using IGMPv3 and MLDv2 for source-specific multicast	
RFC 4607	Source-specific multicast for IP	
Open Shortest Path First (OSPF)		
OSPF link-local signaling		
OSPE MD5 authentication		
Out-of-hand LSDB resync		

Out-of-band	LSDB resync
RFC 1245	OSPF protocol analysis
RFC 1246	Experience with the OSPF protocol
RFC 1370	Applicability statement for OSPF
RFC 1765	OSPF database overflow
RFC 2328	0SPFv2
RFC 2370	OSPF opaque LSA option
RFC 2740	OSPFv3 for IPv6
RFC 3101	OSPF Not-So-Stubby Area (NSSA) option
RFC 3509	Alternative implementations of OSPF area
	border routers
RFC 3623	Graceful OSPF restart
RFC 3630	Traffic engineering extensions to OSPF
RFC 4552	Authentication/confidentiality for OSPFv3
RFC 5329	Traffic engineering extensions to OSPFv3
RFC 5340	OSPFv3 for IPv6 (partial support)

Quality of Service (QoS)

IEEE 802.1p	Priority tagging
RFC 2211	Specification of the controlled-load network
	element service
RFC 2474	DiffServ precedence for eight queues/port
RFC 2475	DiffServ architecture
RFC 2597	DiffServ Assured Forwarding (AF)
RFC 2697	A single-rate three-color marker
RFC 2698	A two-rate three-color marker
RFC 3246	DiffServ Expedited Forwarding (EF)

Resiliency Features

IEEE 802.1AXLink aggregation (static and LACP)				
IEEE 802.1D MAC bridges				
IEEE 802.1s Multiple Spanning Tree Protocol (MSTP)				
IEEE 802.1w Rapid Spanning Tree Protocol (RSTP)				
IEEE 802.3adStatic and dynamic link aggregation				
ITU-T G.8032 Ethernet Ring Protection Switching (ERPS)				
RFC 5798 Virtual Router Redundancy Protocol version 3				
(VRRPv3) for IPv4 and IPv6				
RFC5880 Bidirectional Forwarding Detection (BFD)				

Routing Information Protocol (RIP)

RFC 1058	Routing Information Protocol (RIP)
RFC 2080	RIPng for IPv6
RFC 2081	RIPng protocol applicability statement
RFC 2082	RIP-2 MD5 authentication
RFC 2453	RIPv2

Security Features

SSH remote login					
SSLv2 and SSLv3					
TACACS+ Accounting, Authentication and Authorization					
	(AAA)				
IEEE 802.1X	Authentication protocols (TLS, TTLS, PEAP and MD5)				
IEEE 802.1X	Multi-supplicant authentication				
IEEE 802.1X	Port-based network access control				
RFC 2818	HTTP over TLS ("HTTPS")				
RFC 2865	RADIUS authentication				
RFC 2866	RADIUS accounting				
RFC 2868	RADIUS attributes for tunnel protocol support				
RFC 3280	Internet X.509 PKI Certificate and Certificate				
	Revocation List (CRL) profile				
RFC 3546	Transport Layer Security (TLS) extensions				
RFC 3579	RADIUS support for Extensible Authentication Protocol (EAP)				
RFC 3580	IEEE 802.1x RADIUS usage guidelines				

RFC 3748 RFC 4251 RFC 4252 RFC 4253 RFC 4254 RFC 5176 RFC 5246	PPP Extensible Authentication Protocol (EAP) Secure Shell (SSHv2) protocol architecture Secure Shell (SSHv2) authentication protocol Secure Shell (SSHv2) transport layer protocol Secure Shell (SSHv2) connection protocol RADIUS CoA (Change of Authorization) TLS v1.2	RFC 2049 RFC 2131 RFC 2132 RFC 2616 RFC 2821 RFC 2822 RFC 3046	MIME DHCPv4 (server, relay and client) DHCP options and BootP vendor extensions Hypertext Transfer Protocol - HTTP/1.1 Simple Mail Transfer Protocol (SMTP) Internet message format DHCP relay agent information option (DHCP option 82)	VLAN Support Generic VLAN Registration IEEE 802.1ad Provider bridg IEEE 802.10 Virtual LAN (\ IEEE 802.1v VLAN classifi IEEE 802.3ac VLAN tagging RFC 7348 VLAN (Static
Service RFC 854 RFC 855 RFC 857 RFC 858 RFC 1091 RFC 1350	S Telnet protocol specification Telnet option specifications Telnet echo option Telnet suppress go ahead option Telnet terminal-type option Trivial File Transfer Protocol (TFTP)	RFC 3315 RFC 3633 RFC 3646 RFC 3993 RFC 4330 RFC 5905	DHCPv6 (server, relay and client) IPv6 prefix options for DHCPv6 DNS configuration options for DHCPv6 Subscriber-ID suboption for DHCP relay agent option Simple Network Time Protocol (SNTP) version 4 Network Time Protocol (NTP) version 4	Voice over IP (Vol LLDP-MED ANSI/TIA-105 Voice VLAN

n Protocol (GVRP) dges (VLAN stacking, Q-in-Q) (VLAN) bridges ification by protocol and port ng tic Tunnels only)

)

057

Feature Licenses

RFC 1985 SMTP service extension

NAME	DESCRIPTION	INCLUDES	STACK LICENSING
AT-FL-x950-01	x950 Premium license	 OSPF¹ (16,000 routes) BGP4¹ (5,000 routes) PIMv4-SM, DM and SSM (2,000 entries) VLAN double tagging (Q-in-Q) RIPng (5,000 routes) OSPFv3 (8,000 routes) BGP4+ (5,000 routes) MLDv1 and v2 PIMv6-SM and SSM (1,000 entries) VRF lite (63 domains) RADIUS Full UDLD VLAN Translation VXLAN 	One license per stack member
AT-SW-APM10-1YR ^{2, 3}	Cumulative AMF Plus Master license	► AMF Plus Master license for up to 10 nodes for 1 year	One license per stack
AT-SW-APM10-5YR ^{2,3}	Cumulative AMF Plus Master license	► AMF Plus Master license for up to 10 nodes for 5 years	One license per stack
AT-FL-x950-AAP-1YR	AMF Application Proxy license	► AMF Application Proxy license for 1 year	One license per stack
AT-FL-x950-AAP-5YR	AMF Application Proxy license	► AMF Application Proxy license for 5 years	One license per stack
AT-FL-x950-0F13-1YR	OpenFlow license	OpenFlow v1.3 for 1 year	Not supported on a stack
AT-FL-x950-0F13-5YR	OpenFlow license	OpenFlow v1.3 for 5 years	Not supported on a stack
AT-FL-x950-8032	ITU-T G.8032 license	 G.8032 ring protection Ethernet CFM 	 One license per stack member
AT-FL-x950-MODB	Modbus license	 Modbus for industrial applications 	 One license per stack member
AT-FL-x950-MSEC ⁴	MACSec license	Media Access Control Security	 One license per stack member
AT-FL-x950-VLF	VRF-Lite Full license	► VRF lite (600 domains)	 One license per stack member
AT-FL-x950-ASEC-1YR	AMF-Sec license	► AMF-Sec license for 1 year	One license per stack
AT-FL-x950-ASEC-5YR	AMF-Sec license	► AMF-Sec license for 5 years	One license per stack
AT-SW-AWC10-1YR ⁵	Cumulative AWC license	► Autonomous Wave Control (AWC) license for up to 10 access points for 1 year	One license per stack
AT-SW-AWC10-5YR ⁵	Cumulative AWC license	► Autonomous Wave Control (AWC) license for up to 10 access points for 5 years	One license per stack
AT-SW-CB10-1YR-2022 ⁶ Cumulative AWC-CB and AWC-SC license		AWC Channel Blanket and AWC Smart Connect license for up to 10 access points for 1 year	One license per stack
AT-SW-CB10-5YR-2022 ⁶	Cumulative AWC-CB and AWC-SC license	 AWC Channel Blanket and AWC Smart Connect license for up to 10 access points for 5 years 	One license per stack

¹ 64 OSPF and BGP routes included in base license

² From AW+ version 5.5.2-2 onwards, AMF Plus licenses provide all standard AMF network management and automation features. They also enable the AMF Plus intent-based networking features menu in Vista Manager EX (from version 3.10.1 onwards)

⁴ Purchase one license per 10 nodes (up to 180 nodes maximum)
⁴ MACSec only operates on the XEM2-12XS v2 and XEM2-8XSTm expansion modules
⁵ 5 APs can be managed for free. Purchase one license per 10 additional APs (up to 180 APs maximum)

⁶ Channel Blanket and Smart Connect are not available as free services. Both an AWC-CB license and an AWC license are required for Channel Blanket and/or Smart Connect to operate. Purchase one AWC-CB license per 10 APs (up to 180 APs maximum). Channel Blanket is supported on TQ6602, TQ5403, and TQ5403e access points. Smart Connect is supported on TQ5403, and TQ5403e access points

Ordering Information

AT-x950-28XSQ-B0y^{7, 8} 24-port 1/10G SFP/SFP+ stackable switch with 4 x 40G/100G QSFP+/QSFP28 ports, a XEM bay, and dual hotswap PSU and Fan bays

AT-x950-28XTQm-B0y^{7, 8} 24-port 1/2.5/5/10G copper stackable switch with 4 x 40G/100G QSFP+/QSFP28 ports, a XEM bay, and dual hotswap PSU and Fan bays

AT-x950-52XSQ-B0y^{7, 8} 48-port 1/10G SFP/SFP+ stackable switch with 4 x 40G/100G QSFP+/QSFP28 ports, and dual hotswap PSU and Fan bays

AT-x950-52XTQm-B0y^{7, 8} 48-port 100M(FD)/1G/2.5G/5G/10G copper ports with 4 x 40G/100G ports QSFP+/QSFP28 ports, and dual hotswap PSU and Fan bays

AT-RKMT-SL01 Sliding rack mount kit

AT-FAN05-B0y⁷ Spare hot-swappable fan module

AT-PWR600-B8y^{7, 8} 600W DC system power supply

AT-PWR600-BXy^{7, 8, 9} 600W AC system power supply

AT-FAN05R-B0y Hot-swappable fan module (reverse airflow)

AT-PWR600R-B8y 600W DC system power supply (reverse airflow)

AT-PWR600R-BXy 600W AC system power supply (reverse airflow)

AT-XEM2-8XSTm-B0y⁷ 4 x 1/2.5/5/10G RJ45 ports and 4 x 1G/10G SFP+ ports

AT-XEM2-12XTm-B0y⁷ 12 x 1/2.5/5/10G RJ45 ports

AT-XEM2-12XT-B0y⁷ 12 x 100M/1G/10G RJ45 ports

AT-XEM2-12XS v2-B0y⁷ 12 x 1G/10G SFP+ ports

AT-XEM2-4QS-B0y⁷ 4 x 40G QSFP+ ports

AT-XEM2-1CQ-B0y⁷ 1 x 100G QSFP28 port

Accessories

100G QSFP28 Modules

AT-QSFP28-SR4 100GSR 850nm short-haul up to 100 m with MMF

AT-QSFP28-LR4 100GLR 1310nm medium-haul, 10 km with SMF

AT-QSFP28-1CU 1 meter QSFP28 direct attach cable

AT-QSFP28-3CU 3 meter QSFP28 direct attach cable

40G QSFP+ Modules

AT-QSFP1CU 1 meter QSFP+ direct attach cable

AT-QSFP3CU 3 meter QSFP+ direct attach cable

AT-QSFPSR4 40GSR4 850nm short-haul up to 150 m with MMF

AT-QSFPSR4LCa 40GSR4 850 nm short-haul up to 150 m with MMF, LC

AT-QSFPLR4 40GLR4 1310 nm medium-haul, 10 km with SMF

AT-QSFPER4 40GER4 1310 nm long-haul, 40 km with SMF

AT-MTP12-1 1 meter MTP optical cable for AT-QSFPSR

AT-MTP12-5 5 meter MTP optical cable for AT-QSFPSR

Breakout Cables For 4 x 10G connections

AT-QSFP-4SFP10G-3CU QSFP to 4 x SFP+ breakout direct attach cable (3 m)

AT-QSFP-4SFP10G-5CU QSFP to 4 x SFP+ breakout direct attach cable (5 m)

10GbE SFP+ Modules

AT-SP10SR 10GSR 850 nm short-haul, 300 m with MMF

AT-SP10SR/I 10GSR 850 nm short-haul, 300 m with MMF industrial temperature

AT-SP10LRM 10GLRM 1310 nm short-haul, 220 m with MMF

AT-SP10LR 10GLR 1310 nm medium-haul, 10 km with SMF

AT-SP10LRa/I 10GLR 1310 nm medium-haul, 10 km with SMF industrial temperature

AT-SP10ER40a/I 10GER 1310nm long-haul, 40 km with SMF industrial temperature

AT-SP10ZR80/I 10GER 1550nm long-haul, 80 km with SMF industrial temperature

AT-SP10TM 1G/2.5G/5G/10G, 100m copper, Trade Act Agreement compliant

10GbE SFP+ Cables

AT-SP10TW1 1 meter SFP+ direct attach cable

AT-SP10TW3 3 meter SFP+ direct attach cable AT-SP10TW7 7 meter SFP+ direct attach cable

1000Mbps SFP Modules

AT-SPSX/I 1000SX GbE multi-mode 850 nm fiber up to 550 m industrial temperature

AT-SPTX 1000T 100 m copper

AT-SPSX 1000SX GbE multi-mode 850 nm fiber up to 550 m

AT-SPEX 1000X GbE multi-mode 1310 nm fiber up to 2 km

AT-SPLX10 1000LX GbE single-mode 1310 nm fiber up to 10 km

AT-SPLX10/I 1000LX GbE single-mode 1310 nm fiber up to 10 km industrial temperature

AT-SPBD10-13 1000LX GbE Bi-Di (1310 nm Tx, 1490 nm Rx) fiber up to 10 km

AT-SPBD10-14 1000LX GbE Bi-Di (1490 nm Tx, 1310 nm Rx) fiber up to 10 km

AT-SPBD20-13/I 1000BX GbE Bi-Di (1310 nm Tx, 1490 nm Rx) fiber up to 20 km

AT-SPBD20-14/I 1000BX GbE Bi-Di (1490 nm Tx, 1310 nm Rx) fiber up to 20 km

AT-SPBD40-13/I 1000LX GbE single-mode Bi-Di (1310 nm Tx, 1490 nm Rx) fiber up to 40 km, industrial temperature

AT-SPBD40-14/I 1000LX GbE single-mode Bi-Di (1490 nm Tx, 1310 nm Rx) fiber up to 40 km, industrial temperature

AT-SPLX40 1000LX GbE single-mode 1310 nm fiber up to 40 km

AT-SPZX80 1000ZX GbE single-mode 1550 nm fiber up to 80 km

AT-SPZX120/I 1000ZX GbE single-mode 1550 nm fiber up to 120 km industrial temperature

 7 Where Oy =01 for 1 year Net Cover support 05 for 5 years Net Cover support

- ⁸ Note that fans are included but NO power supplies ship with the base chassis, they must be ordered separately
- ⁹ Where x = 1y for AC power supply with US power cord 2y for AC power supply with no power cord 3y for AC power supply with UK power cord 4y for AC power supply with AU power cord 5y for AC power supply with EU power cord

